

Greyline PSL 5.0

Automatic, hybrid pump station level controller with non-contacting, ultrasonic sensor.

Pump Station Level Control, Monitoring & Reporting

Ideal for Level Control

Designed for pump stations, wet wells, and tank level control – the Greyline PSL 5.0 Pump Station Level Controller has six independently programmable control relays for pump or valve control, level alarms, autodialers, temperature, or fault alarms.

No Contact, No Maintenance

Mount the non-contacting, ultrasonic sensor in the tank or wet well and install the watertight electronics in the control room or any location within 152.4 m (500 ft). Use the simple menu system and built-in keypad to set up measurement range, relay set points, and pump alternation sequence. A relay/pump run time report is updated and stored automatically for viewing on the instrument's backlit LCD display.

Dual-Technology Sensor Feature: Redundant Level Sensing

Connect a submersible pressure sensor or another 4-20mA level transmitter to the Greyline PSL 5.0 for fail-safe hybrid sensing. The Greyline PSL 5.0 will autocalibrate the redundant sensor and if the signal is lost to the ultrasonic sensor, the redundant sensor will



THE RIGHT METER FOR

- Pump Stations
- Tank Level
 Control

seamlessly take over monitoring until the signal resumes from the ultrasonic. The redundant sensor is continuously monitored to ensure availability during primary sensor failure.

Easy to Install with Non-Contacting Sensor

The Greyline PSL 5.0 Pump Station Level Controller is designed for pump station and tank level control applications with the noncontacting sensors mounting just above the well or at the top of a tank. Calibration is simple and easy, use the built-in keypad to calibrate measurement span, relay set-points, pump alternation sequence, and level alarms. Assign the six built-in control relays for ON/OFF pump control, High- or low-level alarms, autodialer activation, air temperature alarm, or sensor echo loss alarm. Connect the isolated 4-20mA output to your SCADA system, PLC's, or recorders, for easy integration with existing plant control systems.

Redundant Sensor Level Control

The Greyline PSL 5.0 sets a new level of reliability. It operates with an ultrasonic level transducer as its primary sensor but also accepts connections from 4-20mA level sensors for redundancy. If the ultrasonic transducer loses signal from foam on the water surface, for example, the redundant sensor will take over reading instantly. As soon as the ultrasonic sensor receives new echoes, it will resume function as the primary sensor.

An animated icon on the PSL 5.0 digital display indicates that the ultrasonic sensor is active. The icon indicates if the system automatically switches to the redundant sensor.

Calibration of the Redundant Sensor is Automatic

You can use hydrostatic pressure sensors, radar, or any 4-20mA transmitter for redundant level sensing. The PSL 5.0 automatically scales and calibrates the redundant sensor during each pump cycle. Once the PSL has operated through at least one pump cycle, the redundant sensor will be calibrated and ready to function.




Relay Run Time Reporting System

View the PSL 5.0 relay run time report directly on the backlit digital display. You can identify "lazy" pumps before pump failures occur and plan pump maintenance to reduce call-outs and down-time. If a redundant level sensor is connected its operation time is also indicated.

Ideal for Water, Wastewater, and Process Automation

Use the Greyline PSL 5.0 Pump Station Level Controller for pump or level control and automatic pump alternation/sequencing. It is designed for the harsh operating conditions in wet well or tank level control applications. The non-contacting, ultrasonic sensor mounts at the top of a wet well or tank, and you can connect a redundant 4-20mA level sensor for added reliability in challenging pump station applications.







Animated icons indicate active sensors

Technical Specifications

GENERAL SPECIFICATIONS

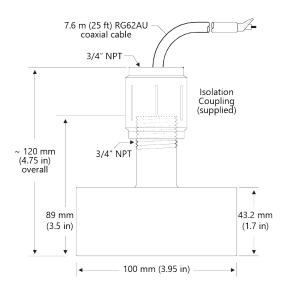
Accuracy:	±0.25% of Range or 2 mm (0.08 in), whichever is greater
Electronics Enclosure:	NEMA4X (IP66) polycarbonate with clear, shatterproof cover
Operating Temp. (Electronics):	-20 °C to +60 °C (-5 °F to +140 °F)
Power Input:	100-240 V AC 50-60 Hz (see Options), 2.4-5.6 W depending on options
Analog Output:	Isolated 4-20mA (1 kΩ)
Control Relays:	6 form 'C' dry contact Relays rated 5 A SPDT; programmable level alarm and/or pump control modes, pump alternation/sequencing, failsafe / echo-loss, air temperature alarm
Display:	White, backlit matrix - displays calibration menu, relay status, runtime reports and sensor status
Calibration:	Level or Range mode in selectable units
Programming:	Built-in, 5-button keypad, password-protected
Approximate Shipping Weight:	5 kg (11 lb)

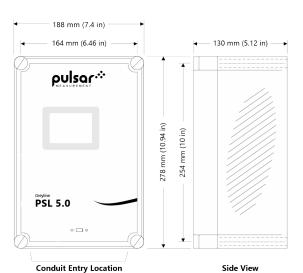
TRANSDUCER SPECIFICATIONS

Standard Sensor:	PZ34 ultrasonic sensor
Maximum Range:	9.7 m (32 ft), optional sensors for longer ranges
Deadband (Blanking):	Programmable, minimum 406.4 mm (16 in)
Beam Angle:	8° Locate 0.3 m (12 in) from tank sidewall for every 3 m (10 ft) depth
Operating Frequency:	42 KHz
Exposed Materials:	PVC
Operating Temperature:	-40 °C to 65 °C (-40 °F to 150 °F)
Operating Pressure:	0-1.4 bar (0-20 psi) maximum
Sensor Cable:	RG62AU coaxial, 7.6 m (25 ft) standard length (See Options)

POPULAR OPTIONS

Sensors:	Long and short range models / all Teflon construction / Intrinsically safe / Pressure
Sensor Cable:	15.2 m (50 ft) or 30.5 m (100 ft) RG62AU coaxial continuous from ultrasonic sensor, or splice up to 152.4 m (500 ft)
Sensor Cable Junction Box:	Watertight NEMA4 steel with connection terminal strip
Power Input:	9-32 V DC, 2.1-4.95 W depending on options
Data Logger:	20 million point data logger with output to USB flash drive. Windows software.
Enclosure Heater:	Thermostatically controlled - recommended for temperatures below 0 °C (32 °F)
Enclosure Panel Mount:	Flange and bracket assembly mounts enclosure in panel face
Hazardous Locations:	Intrinsic Safety Barrier for ultrasonic Sensor mounting in hazardous areas. NEMA7 explosion proof enclosure for electronics mounting in hazardous locations.





PSL 5.0 enclosure dimensions

Reliable, Accurate, Simple Calibration:

PZ34 ultrasonic sensor

- Built-in, 5-button keypad
- Easy calibration with 6 control relays for simplex pump stations, duplex, triplex, quadruplex, or more...
- Non-Contacting, no-maintenance, ultrasonic sensor
- Redundant level sensor connection use any 4-20mA transmitter for failsafe level sensing
- · Independently programmable Pump Up and Pump Down modes
- Programmable "forced alternation" to prevent pump damage
- Isolated 4-20mA output for connection to Variable Speed Drives, SCADA systems, PLC's or Recorders
- Plug and Play options including a 20 million point data logger



Plug & Play data logger



INFO@PULSARMEASUREMENT.COM

Pulsar Measurement is a trading name of Pulsar Process Measurement, Ltd. Copyright ^e 2020 Pulsar Measurement Registered Address: 1 Chamberlain Square CS, Birmingham B3 3AX Registered No.: 3345604 England & Wales

Delivering the Measure of Possibility

United States 11451 Belcher Road South Largo, FL 33773

+1 888-473-9546

h 16456 Sixsmith Drive Long Sault, Ont. KOC 1P0 +1 855-300-9151

Canada

United Kingdom Cardinal Building, Enigma Commercial Centre Sandy's Road, Malvern WR14 1JJ +44 (0) 1684 891371

Rev 3.0